

STEP BY STEP GUIDE FOR CONSUMERS





INTRODUCTION

Say goodbye to hassle & duplicated form filling!

Enjoy Maybank Home²u features directly through Maybank partner platforms. This means you can now seamlessly check your eligibility for home financing and submit an application through the Partner's platform. You may even obtain financing approval within 10 seconds*

Once you're done, a dedicated Maybank Mortgage Representative will contact you to guide you through next steps.

BENEFITS



Easy access



Seamless process



Transparent module

WHAT TO EXPECT

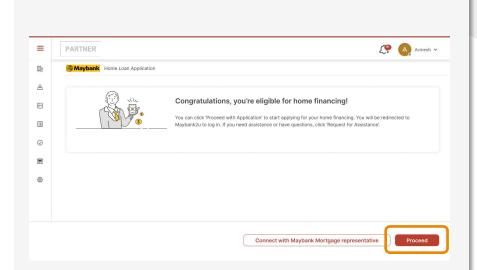
- (1) Access any of our Maybank partner platforms' to perform booking of your preferred property
- (2) Upon completing the booking process, you will be presented with an option to apply for Home Financing with Maybank Home²u
- (3) Fill in minimal details to check your loan eligibility instantly through our Partners' Platform
- (4) For Existing Maybank Customers, you can:
 - (A) Complete your home financing application in the same journey through our Partners' Platform (See Slide 4)
 - (B) Continue your home financing application at a later time, through Maybank2u (See Slide 9)

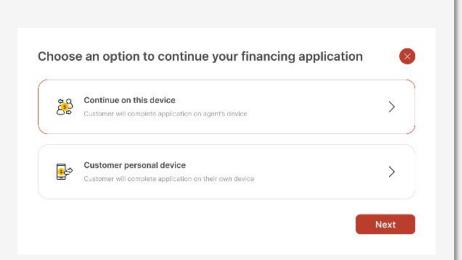
For **New Maybank Customers**, a dedicated Maybank Sales Representative will reach out to you to continue your application. You may track your application status on Maybank2u (<u>See Slide 22</u>)

Step-by-Step
Guide For
Existing Maybank
Customers

Via Partner's Platform

(A) Application Journey






STEP 01

Once you completed your booking with the developer on their Online Booking System and are eligible for home financing, click "Proceed" to start your home financing application.

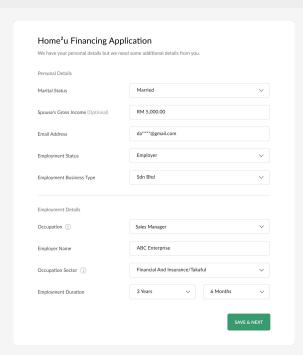
STEP 02

You can choose to continue your home financing application on the same device via our Partner's Platform or your own device. Select your preferred option and click "Next".



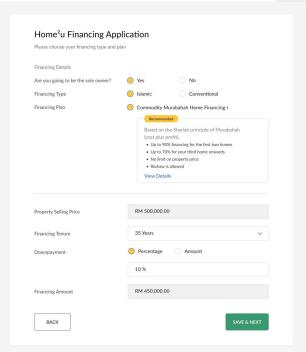
STEP 03

If you choose to continue on the Partner's device, you will be redirected to Maybank2u. Enter your username and password to login.



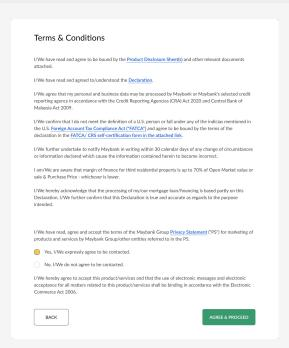
STEP 04

Confirm or update your personal and employment details. Click "Save & Next" to proceed.



STEP 05

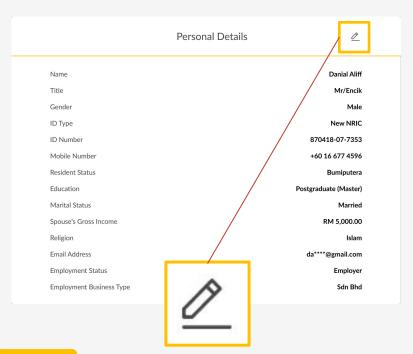
Confirm your financing details and click "Save & Next" to proceed.



STEP 06

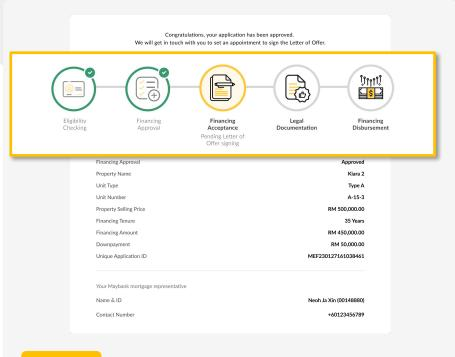
Read through & understand the Terms & Conditions.

Once you are ready, click "Agree & Proceed" to proceed.



STEP 07

Check your details. Click on any of the **edit** buttons to edit your details in any section.



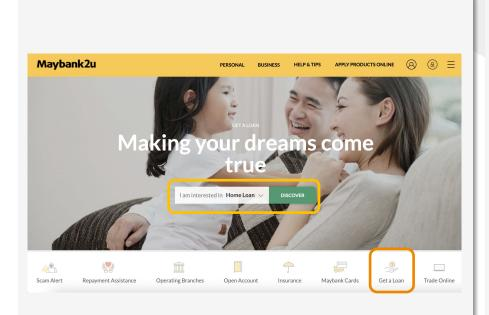
STEP 08

Your application is successfully submitted and your application outcome will show here. You can log out from Maybank2u.

Step-by-Step
Guide For
Existing Maybank
Customers

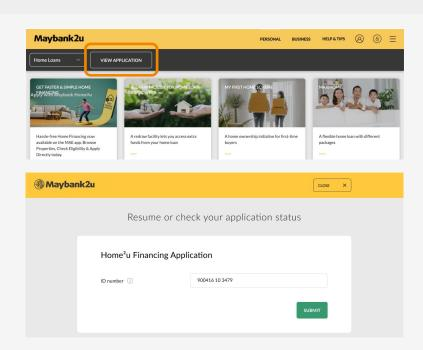
Via Maybank2u

(A) Application Journey



STEP 01

Once you are ready to continue with your home financing application, go to Maybank2u > "Get a Loan" > Select "I am interested in Home Loan" and click on "Discover"



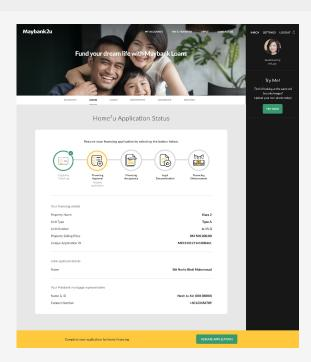
STEP 02

Click on "View Application", enter your NRIC and click "Submit"



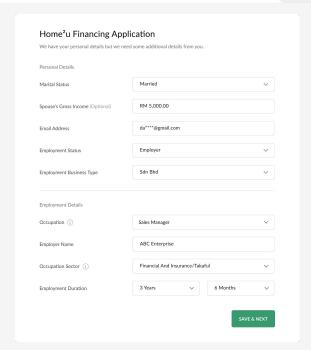
STEP 03

You will be prompted to enter your username and password to login to Maybank2u. Then, select the home financing application that you would like to resume.



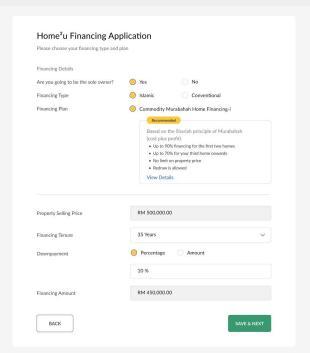
STEP 04

Click on "Resume Application" to continue your home financing application.



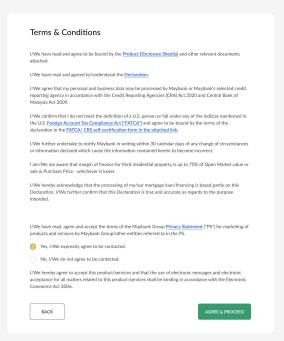
STEP 05

Confirm or update your personal and employment details. Click "Save & Next" to proceed.



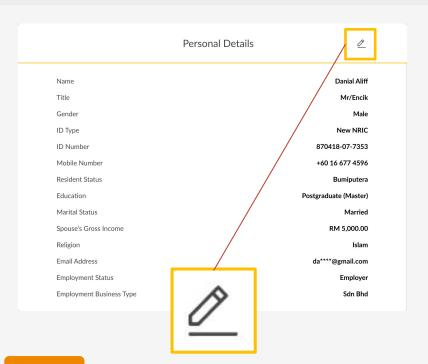
STEP 06

Confirm your financing details, click "Save & Next" to proceed.



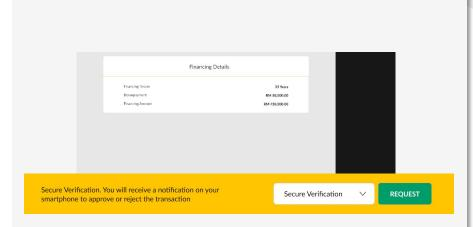
STEP 07

Read through & understand the Terms & Conditions. Once you are ready, click "Agree & Proceed" to proceed.



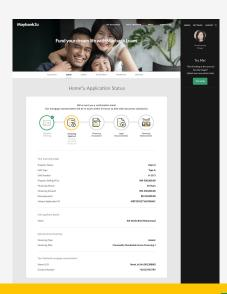
STEP 08

Check your details. Click on this **edit** button to edit your details in any section. If needed, edit your details in each respective section.



STEP 09

Click "Request" for Secure Verification. You can proceed to approve it on your Maybank2u app.



Skip if you have sent the required documents to your Maybank mortgage representative

UPLOAD DOCUMENTS

STEP 10

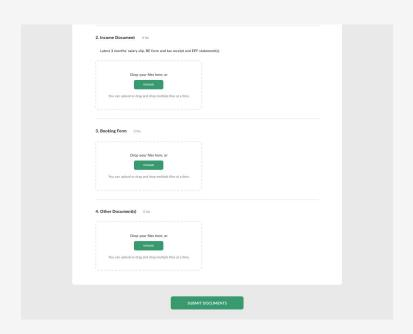
(Optional) You can proceed to upload documents to expedite your home financing application.

Step-by-Step
Guide For
Existing Maybank
Customers

Via Maybank2u

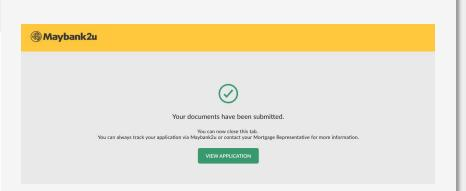
(B) Upload Documents

EXISTING MAYBANK CUSTOMERS - VIA MAYBANK2U - UPLOAD DOCUMENTS



STEP 11

(Optional) Select documents from your device according to the header in each section. Click "Submit Documents" to upload your documents.



STEP 12

(Optional) Your documents have been submitted successfully.

Step-by-Step
Guide For
Existing Maybank
Customers

Via Maybank2u

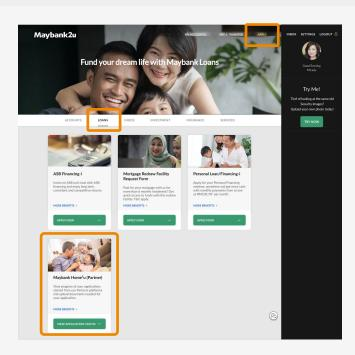
(C) Track Application

EXISTING MAYBANK CUSTOMERS - VIA MAYBANK2U - TRACK APPLICATION



STEP 1

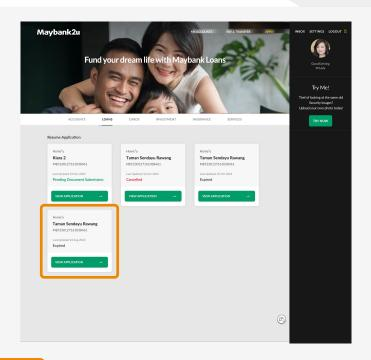
Go to Maybank2u, enter your username and password to login.



STEP 2

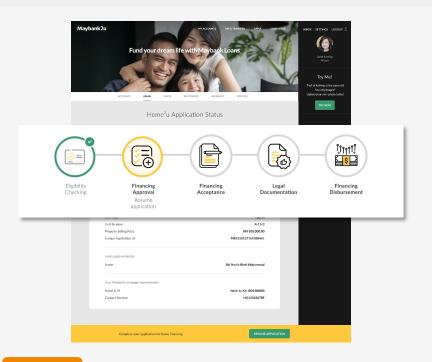
Click on "Apply" from the menu bar > Select "Loan" > Look for Maybank Home²u (Partner) and click "View Application Status"

EXISTING MAYBANK CUSTOMERS - VIA MAYBANK2U - TRACK APPLICATION



STEP 3

Your applications will be shown here. Click "View Application" to select and proceed.



STEP 4

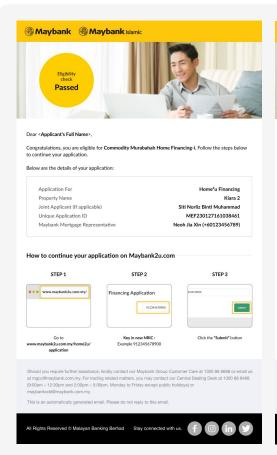
Your application status will be displayed here.

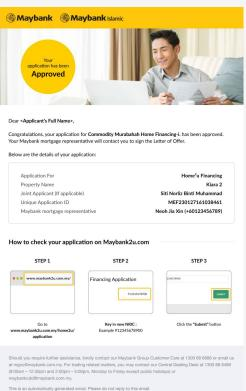
Step-by-Step
Guide For
Existing Maybank
Customers

Via Maybank2u

(D) Email Notifications

EXISTING MAYBANK CUSTOMERS - VIA MAYBANK2U - EMAIL NOTIFICATION





All Rights Reserved @ Malayan Banking Berhad Stay connected with us

You can check your application via email or log on to https://www.maybank2u.com.my/home2u/application.

We will send you an email for each update on your home financing application.

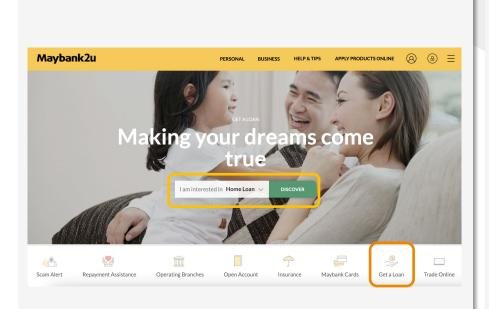
If you have any questions, feel free to reach out to your dedicated Maybank Mortgage Representative.

Step-by-Step
Guide For
New Maybank
Customers

Via Maybank2u

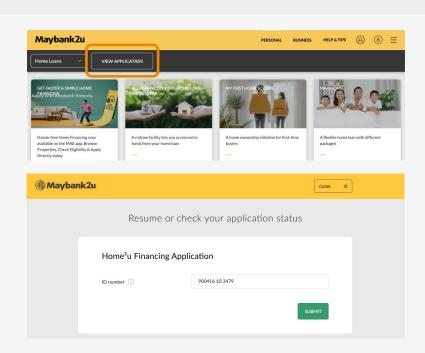
(A) Application

NEW MAYBANK CUSTOMERS - VIA MAYBANK2U



STEP 01

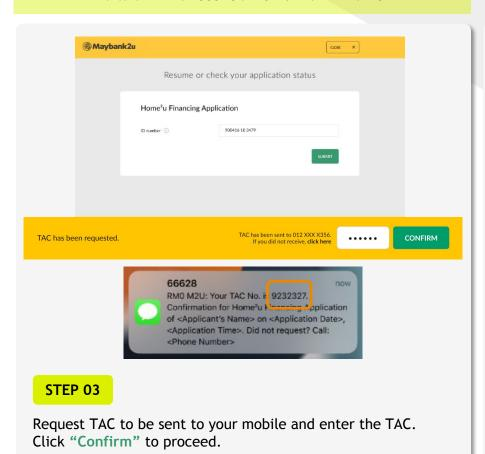
Once you are ready to continue with your home financing application, go to Maybank2u > "Get a Loan" > Select "I am interested in Home Loan" and click on "Discover"

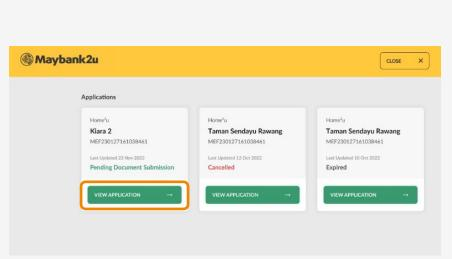


STEP 02

Click on "View Application", enter your NRIC and click "Submit"

NEW MAYBANK CUSTOMERS - VIA MAYBANK2U





STEP 04

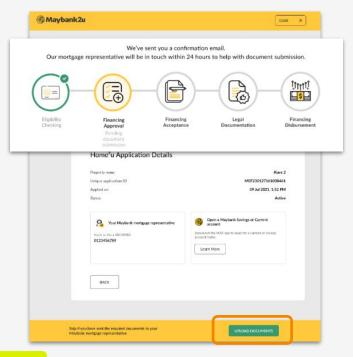
Click on your home financing application to view the application status.

Step-by-Step
Guide For
New Maybank
Customers

Via Maybank2u

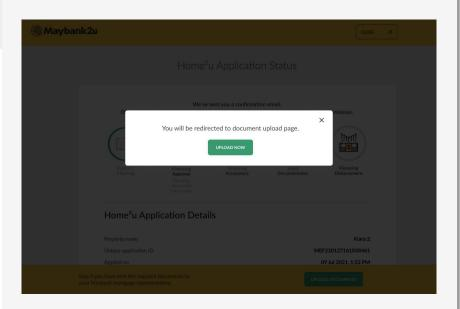
(B) Upload Documents

NEW MAYBANK CUSTOMERS - VIA MAYBANK2U - UPLOAD DOCUMENTS



STEP 05

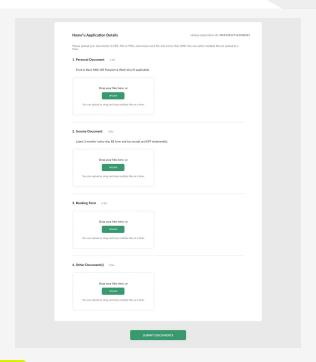
Check your application status. Click on "Upload Documents" to upload documents for your application.



STEP 04

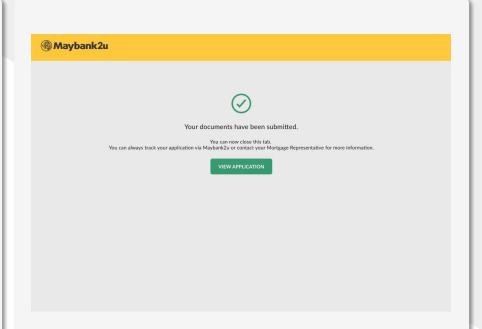
You will be redirected to document upload page. Click "Upload Now" to proceed.

NEW MAYBANK CUSTOMERS - VIA MAYBANK2U - UPLOAD DOCUMENTS



STEP 06

You can upload and submit documents for verification. Click "Submit Documents" to upload your documents.



STEP 04

Your documents have been submitted successfully.

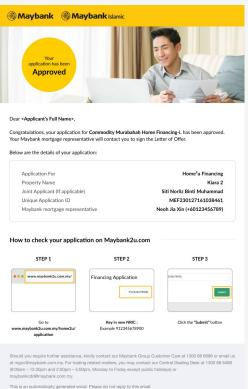
Step-by-Step
Guide For
New Maybank
Customers

Via Maybank2u

(C) Email Notification

NEW MAYBANK CUSTOMERS - VIA MAYBANK2U - EMAIL NOTIFICATION





All Rights Reserved @ Malayan Banking Berhad Stay connected with us

You can check your application via email or log on to https://www.maybank2u.com.my/home2u/application.

We will send you an email for each update on your home financing application.

If you have any questions, feel free to reach out to your dedicated Maybank Mortgage Representative.





